The University of Arizona

HSPP Metrics 2013 Calendar Year

Compiled by: Andi Encinas HSPP Coordinator Human Subjects Protection Program February 2014



Summary

Open Projects: exempt (2011-2013), expedite, full committee, facilitated/deferred

*2013: 2197

*2012: 1733 (VA affiliation removed)

*2011: 2131

New Project Submissions

*2013: 892 *2012: 1033 *2011: 1027

- Number of PI/Co-PIs listed on a 2013 new submission: 854
- > Average number of calendar days from receipt to approval for a new submission (including deferrals and not human subjects determinations):

*2013: average was 20 days; median was 14.5 *2012: average was 33 days; median was 24 *2011: average was 22 days; median was 16

➤ Number of projects that took at least 100 calendar days to approve:

*2013: 3 *2012: 32 *2011: 12

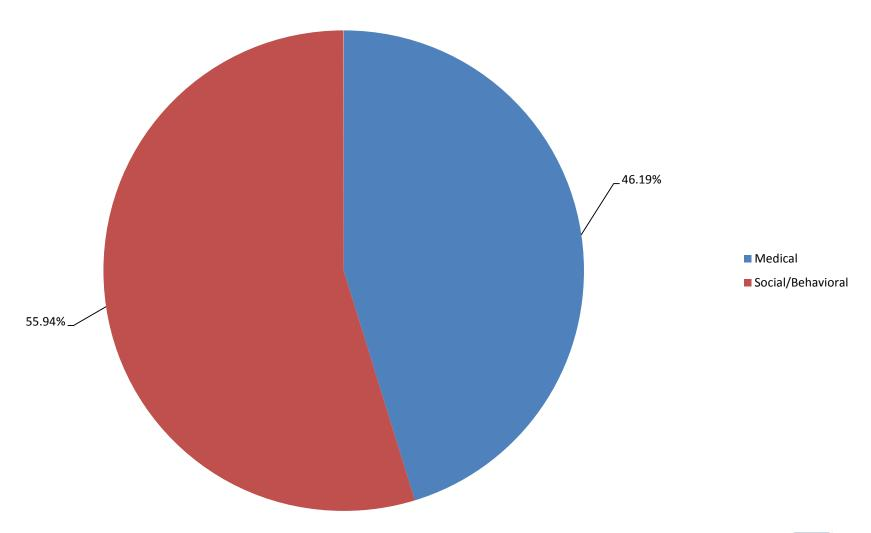
Administrative Closures (% of all continuing reviews):

*2013: 240 (26.7%) *2012: 241 (24.8%) *2011: 304 (18.6%)

Number of new projects reviewed by UA Exempt Review Committees (7 total): 76



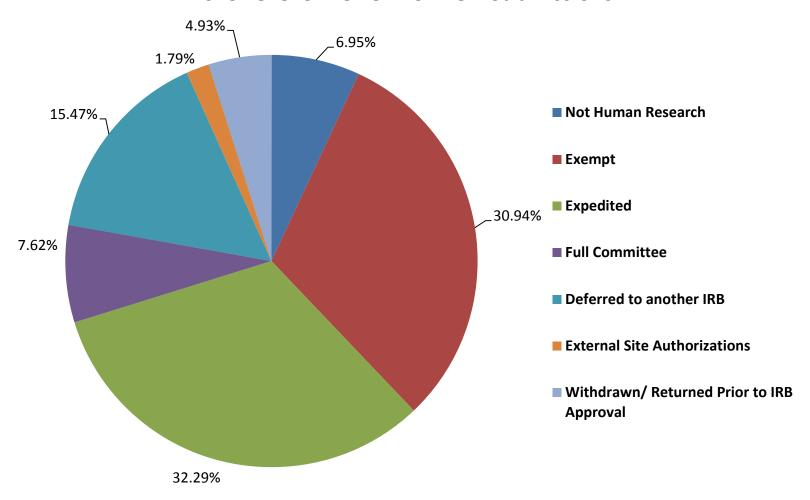
2013 New Submissions by Discipline





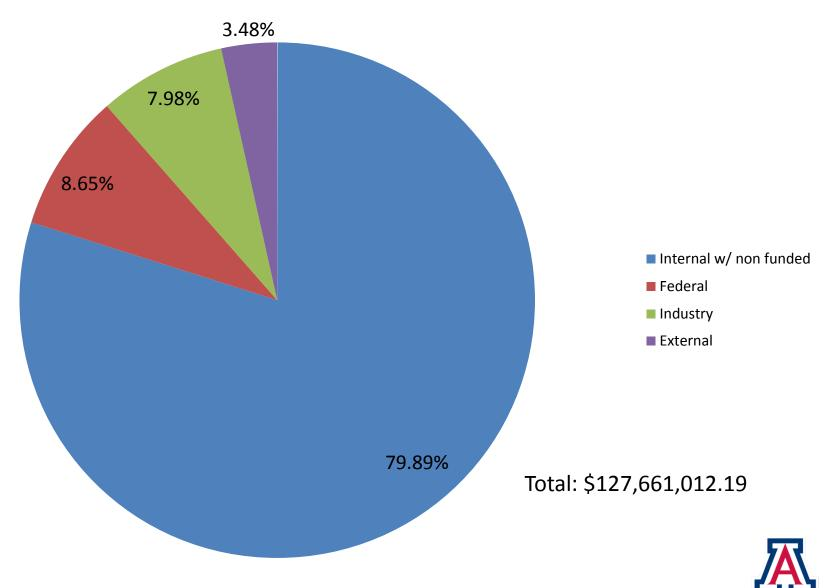
2013 HSPP Metrics Compiled by: Andi Encinas February 2014

2013 Level of Review for New Submissions



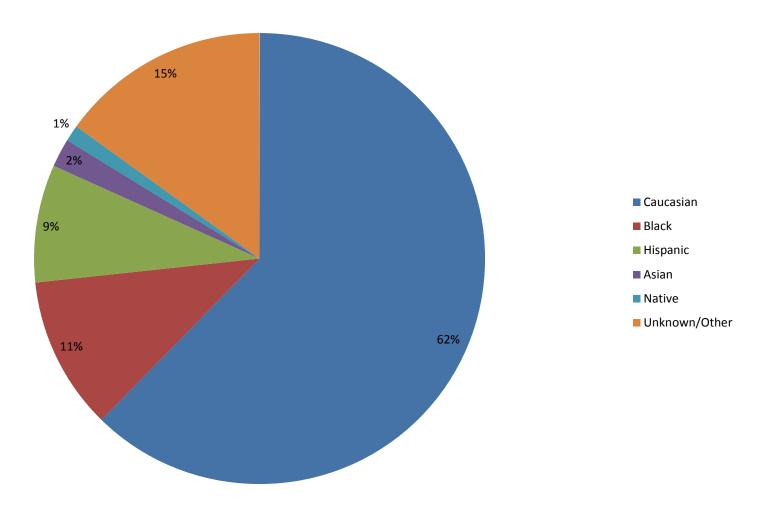


2013 Funding Source for New Human Research Submissions



2013 HSPP Metrics Compiled by: Andi Encinas February 2014

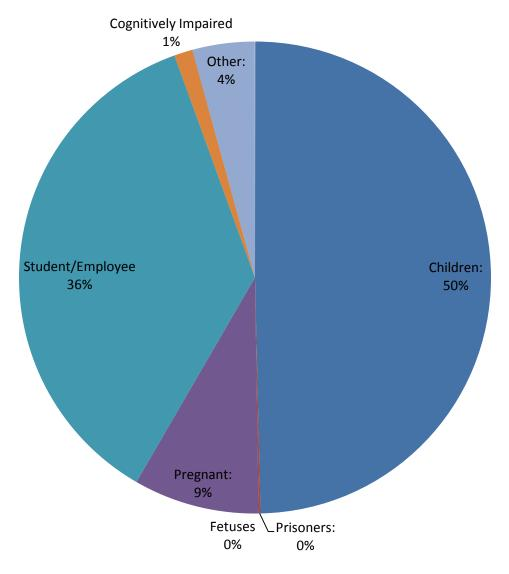
2013 Continuing Review Race Breakdown



Total Human Participants Enrolled in Research in 2013: 12,473,580



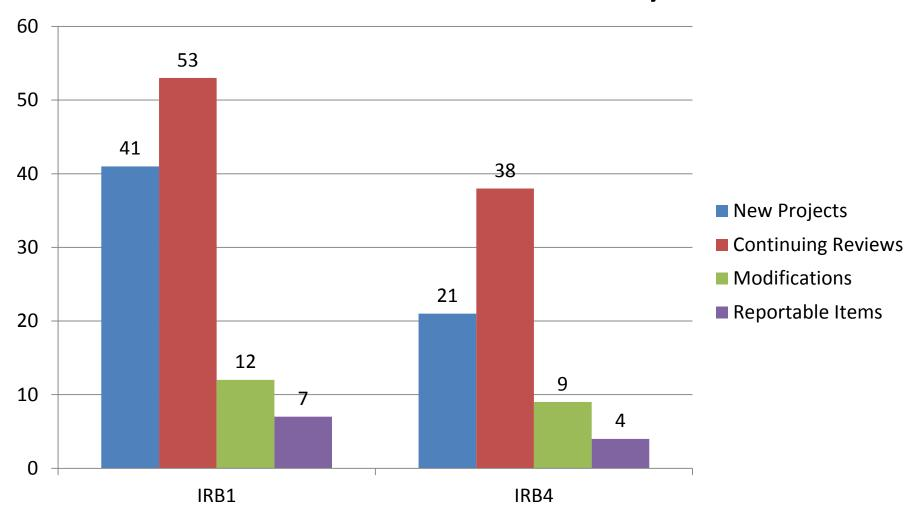
2013 Continuing Review Vulnerable Population





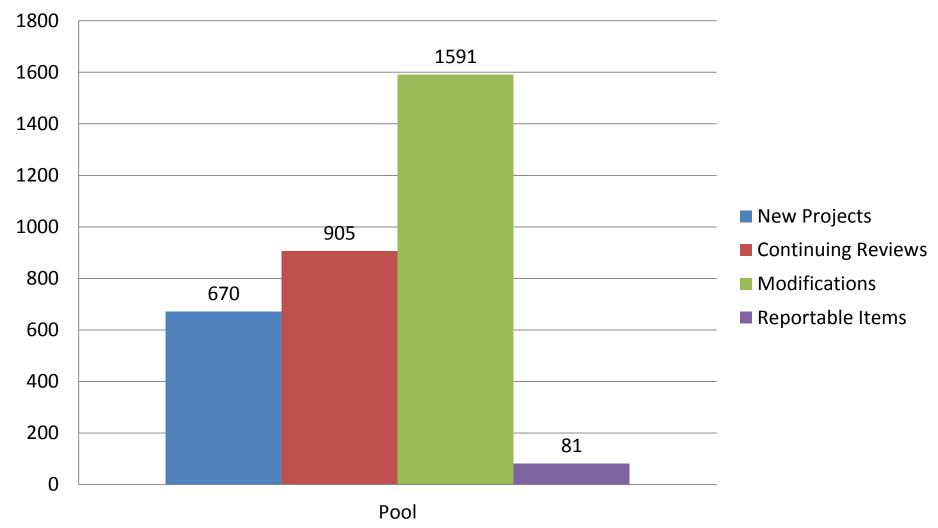
2013 HSPP Metrics Compiled by: Andi Encinas February 2014

2013 Full Committee Workload by IRB



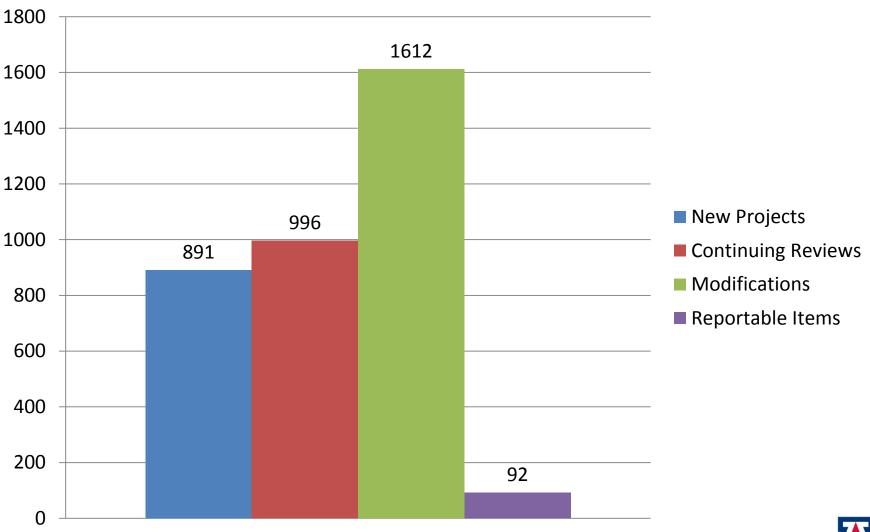


2013 Expedite Workload



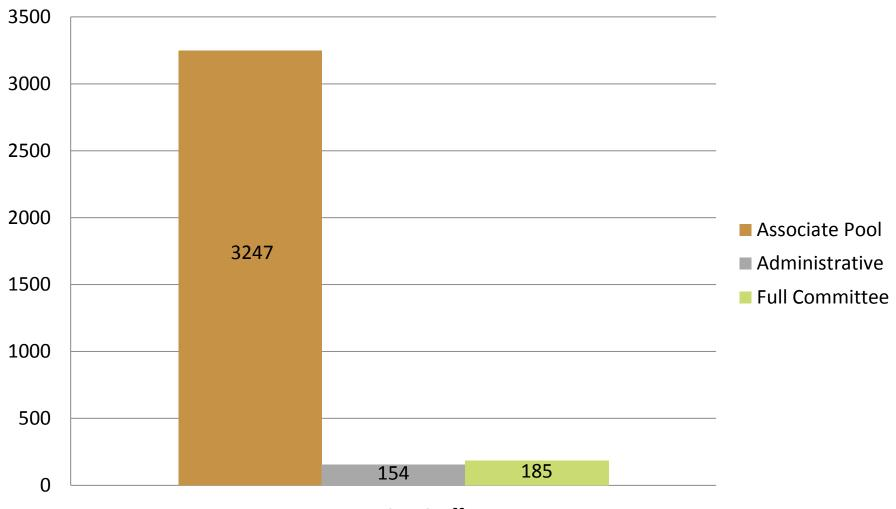


2013 Total Workload by Submission Type





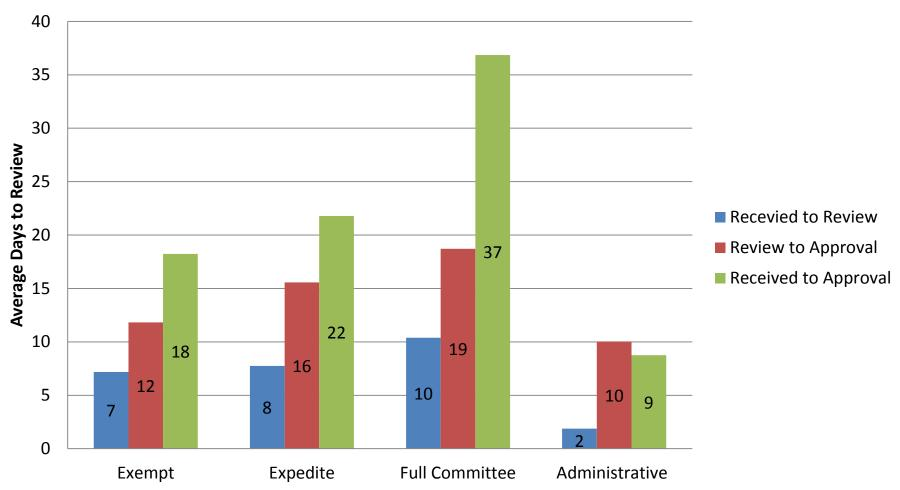
2013 Overall Workload







2013 Average Days to Approval





Time from Receipt to Approval for New Human Research By IRB

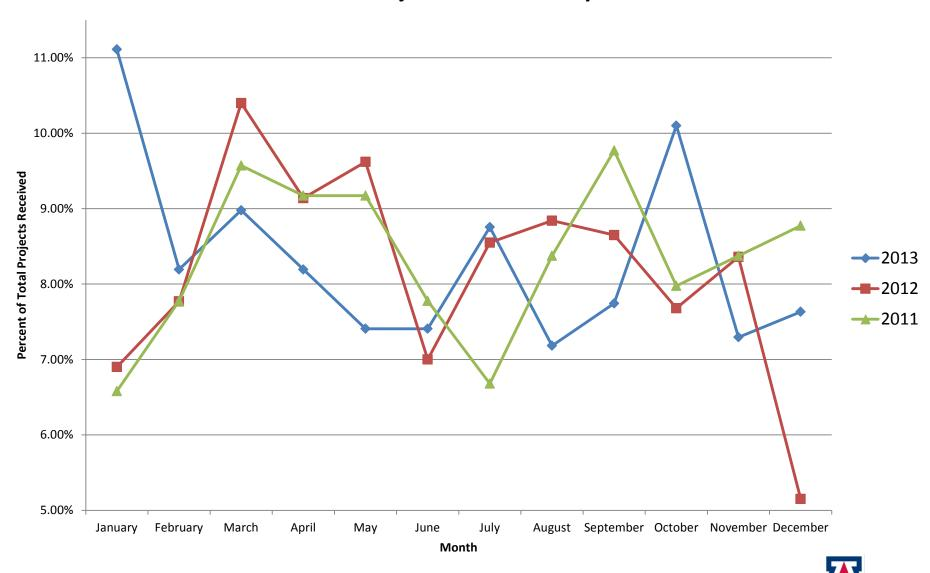
Associate Pool	min	25th	median	75th	max	average	std dev
Expedite	0	7	17	31	165	22	19
Exempt	0	7	15	24	91	18	15

Full Committee	min	25th	median	75th	max	average	std dev
IRB1	0	21	32	51	109	38	26
IRB4	7	27	35	40	88	35	17

Administrative	min	25th	median	75th	max	average	std dev
Deferral	15	2	4.5	12	62	9	11



2013 New Project Submissions by Month





ARIZONA