The University of Arizona

HSPP Metrics 2012 Calendar Year

Compiled by: Andi Encinas HSPP Coordinator Human Subjects Protection Program April 2013



Summary

> Open Projects: exempt (2010-2012), expedite, full committee, facilitated/deferred

*2012: 1733 (VA affiliation removed)

*2011: 2131 *2010: 2403 *2009: 2642

➤ New Project Submissions

*2012: 1033 *2011: 1027 *2010: 1003 *2009: 1171

Number of PI/Co-PIs listed on a 2012 new submission: **791**

Average number of calendar days from receipt to approval for a new submission (including deferrals and not human subjects determinations):

*2012: average was 33 days; median was 24

*2011: average was 22 days; median was 16

*2010: average was 35 days; median was 29

*2009: average was 53 days; median was 42

Number of projects that took at least 100 calendar days to approve:

*2012: 32 *2011: 12 *2010: 48 *2009: 106

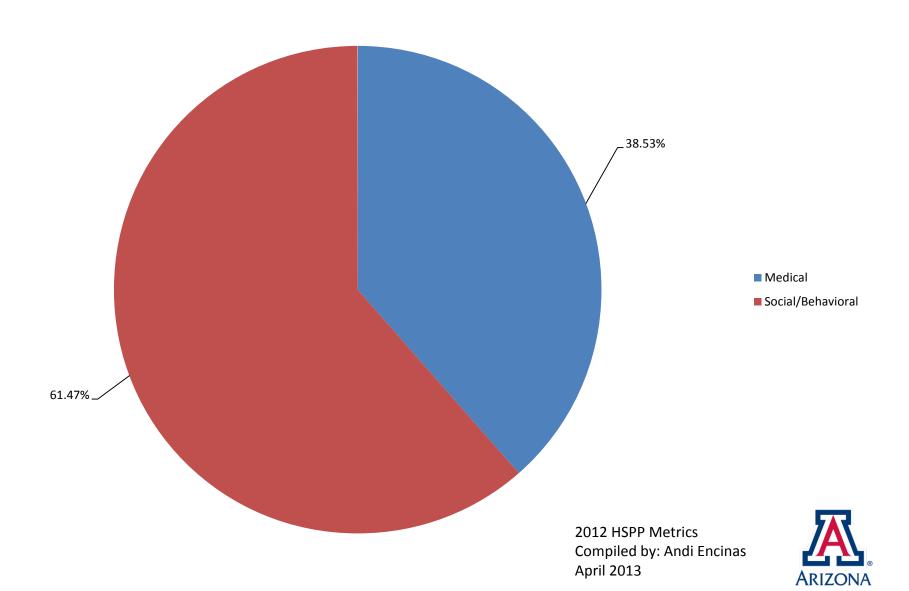
➤ Administrative Closures (% of all continuing reviews):

*2012: 241 (24.8%) *2011: 304 (18.6%)

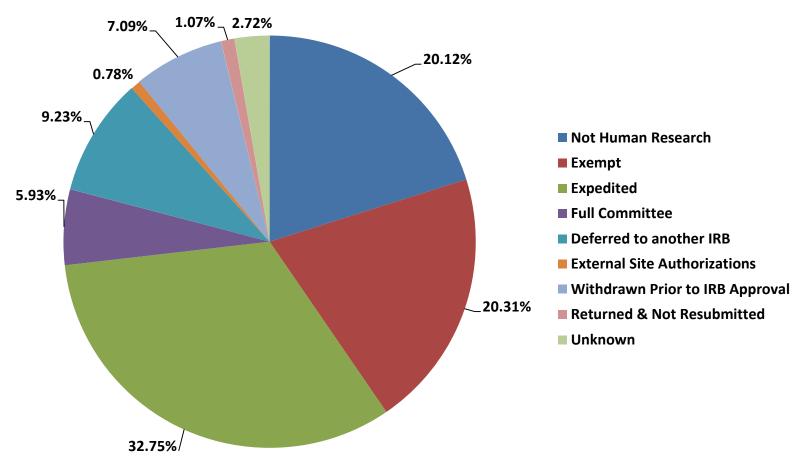
*2010: 472 (26.0%) *2009: 462 (18.1%) 2012 HSPP Metrics Compiled by: Andi Encinas April 2013



New Submissions by Discipline

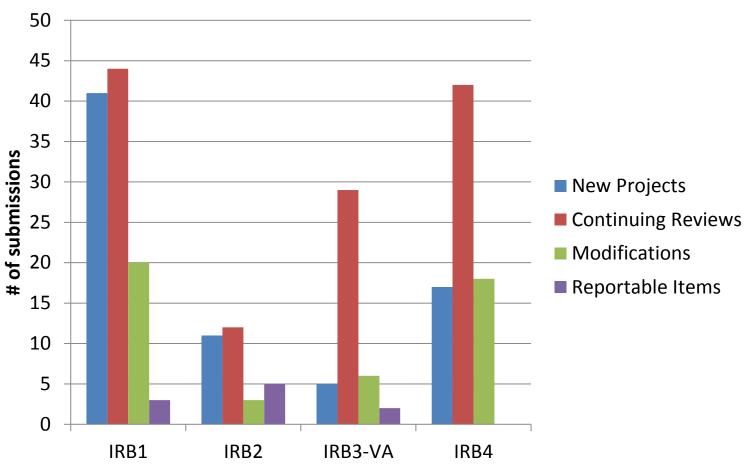


2012 Level of Review for New Submissions





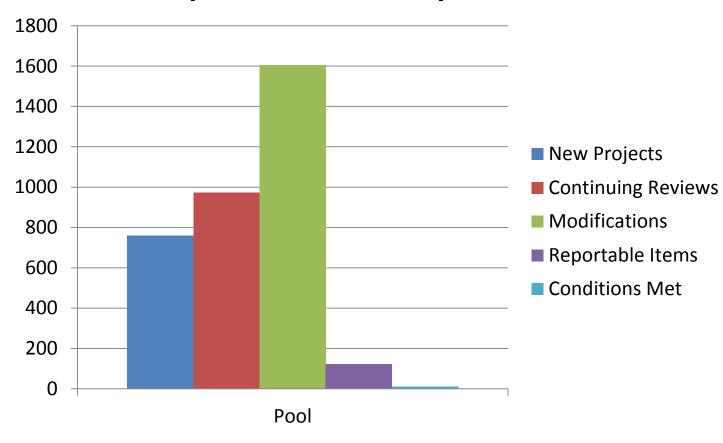
2012 Full Committee Workload by IRB



2012 HSPP Metrics Compiled by: Andi Encinas April 2013

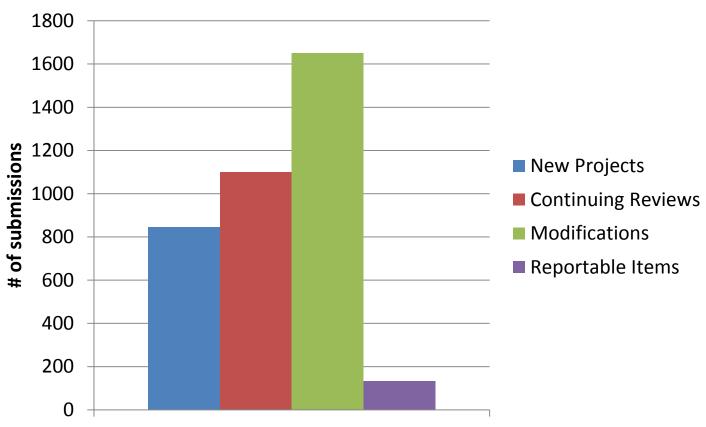


2012 Expedite Workload by IRB



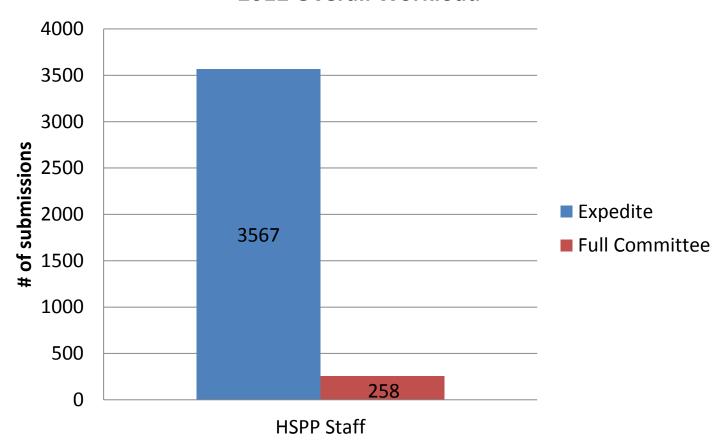


2012 Total Workload



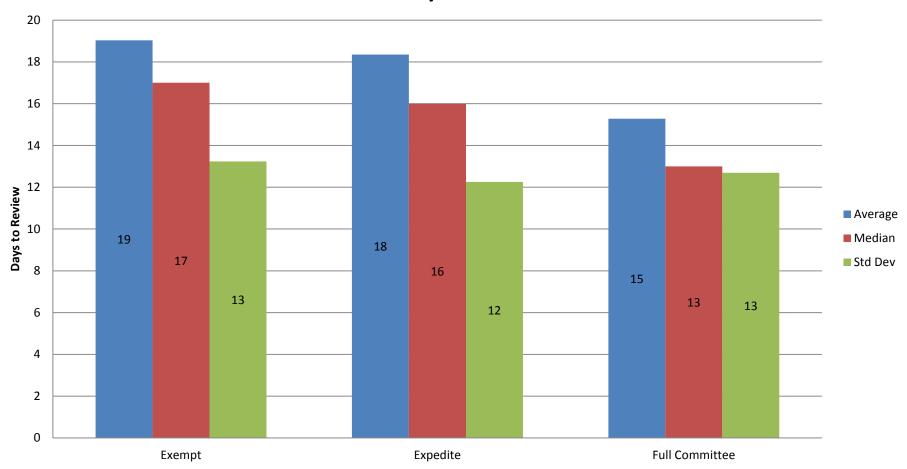


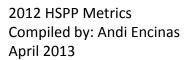
2012 Overall Workload





2012 Days to Review







Time from Receipt to Approval for New Human Research By IRB

Expedite	min	25th	median	75th	max	average	std dev
IRB1	2	17	31	52	156	39	27
IRB2	1	23	35	53	137	41	26
IRB3	21	22	22	23	24	22	1
IRB4	9	12	20	29	85	26	19

Full Committee	min	25th	median	75th	max	average	std dev
IRB1	13	33	56	77	155	59	33
IRB2	13	15.25	22	36	60	29	22
IRB3	27	41.5	56	70.5	85	56	41
IRB4	19	33	46	55	67	43	14

Exempt	min	25th	median	75th	max	average	std dev
	0	18	32	48	133	36	25



2012 New Project Submissions by Month

